

Planning and Public Works

6000 Main St SW Lakewood, WA 98499 (253) 512-2261

Visit our office:
Tues - Thurs 9am - 12nm

Contact us:

Permit Center permits@cityoflakewood.us

Rental Housing Safety Program rentals@citvoflakewood u

Business Licensing businesslicensing@citvoflakewood.us

Engineering publicworksengineering@citvoflakewood.us

Planning planning@citvoflakewood.us

Submitting a Residential Re-Roof Application

- Start at https://pals.cityoflakewood.us/palsonline/#/dashboard and click on Login at the top of the page and enter your email address and password.
 - o If you do not currently have an account you will need to sign up for one before moving on. You will be asked to provide basic information.



Once logged in click on "Apply Online" along the top of the site.



• Select "Create an Application Online (Parcel/Address Specific)

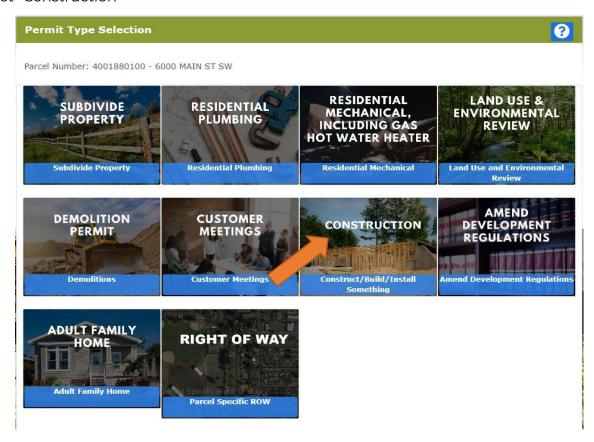


• Select either Tax Parcel # or Site Address option. Then parcel number or address in the text box.

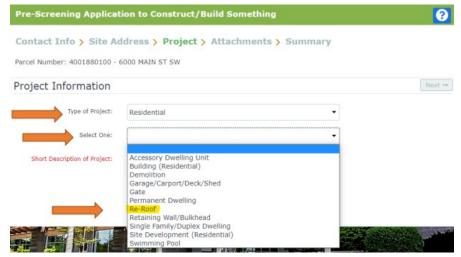


• The following page is to confirm the address or parcel you've entered – you can click "Create" to move forward.

Revised: April 10, 2024 Select "Construction"

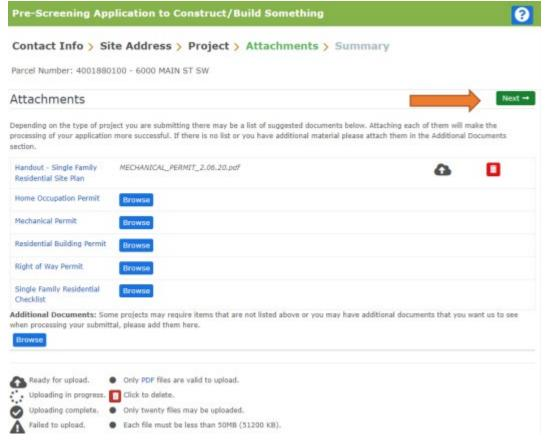


- The proceeding screens will just ask you to confirm your information and the Site Information.
- On the Project Information page:
 - o Type of Project Residential
 - o Select One (Permit Type) Re-Roof
 - O Short Description of Project Include a brief description of the scope of work to be performed.



A14 - SUBMITTING A RESIDENTIAL RE-ROOF APPLICATION

- The next screen is where you'll be able to upload the permit application(s).
 - o If you've already completed the required applications and saved it/them to your computer all you'll need to do is click "Browse" and select the correct file.
 - o If you have not completed the actual application you're able to select the document and complete it from there. You will be required to print out the document, complete and sign it, and scan it to your computer before moving forward.
- Once all the necessary documents have been uploaded you will be able to select "Next"



A14 - SUBMITTING A RESIDENTIAL RE-ROOF APPLICATION

• Once you click "Next" the system will ask that you confirm the information and uploads included. Once confirmed you can click "Submit".

